

e-ISSN:2582-7219



INTERNATIONAL JOURNAL OF MULTIDISCIPLINARY RESEARCH IN SCIENCE, ENGINEERING AND TECHNOLOGY

Volume 7, Issue 6, June 2024



6381 907 438

INTERNATIONAL STANDARD SERIAL NUMBER INDIA

 \odot

Impact Factor: 7.521

| ISSN: 2582-7219 | www.ijmrset.com | Impact Factor: 7.521 | Monthly, Peer Reviewed & Referred Journal



Volume 7, Issue 6, June 2024

| DOI:10.15680/IJMRSET.2024.0706104 |

Digital Health Companion: A Comprehensive Platform for Symptom Assessment, Health Monitoring, and Expert Guidance

Meet Jain, Prachiti Gaikwad, Samprati Patil, Saniya Patel, Prof. Chintal Gala

UG Students, Department of Information Technology, Shah and Anchor Kutchhi Engineering College (SAKEC), India

Assistant Professor, Department of Information Technology, Shah and Anchor Kutchhi Engineering College

(SAKEC), India

ABSTRACT: In a time characterized by the growing significance of digital health, this document presents an innovative digital healthcare platform designed to provide users with a wide range of health-related resources and services. In response to the growing demand for readily accessible healthcare information, our project endeavours to provide a unified solution for individuals seeking insights into their health-related inquiries. The platform seamlessly incorporates advanced functionalities, including a symptom checker, BMI (Body Mass Index) calculator, calorie counter, and an extensive repository of healthcare articles. Users can efficiently evaluate their symptoms, monitor key health metrics, peruse curated healthcare articles, and obtain personalized healthcare professional recommendations based on symptom assessments. Users will also be able to contact professionals in their field regarding their health concerns. This paper delves into the architecture, design principles, and operational features of this innovative digital healthcare ecosystem, which holds the potential to reshape how individuals engage in self-care and enhance their knowledge about health matters.

KEYWORDS: Digital Healthcare, Health Information, Personalized Recommendations, Health Monitoring, Telemedicine

I. INTRODUCTION

In today's digital age, AI-powered applications have transformed sectors worldwide, including healthcare, by enhancing virtual accessibility and reducing the necessity for in-person interactions. The healthcare industry, crucial to societal well-being, encompasses a network dedicated to providing tailored services [3]. The demand for remote medical care has risen, particularly post-COVID-19, prompting advancements in digital healthcare [1].

However, the proliferation of healthcare websites has presented challenges, with users often overwhelmed by information and dubious promotional content [1]. To address this, we propose a web-based application for securely storing and accessing medical data, offering features such as a Health Tracker, Symptom Checker, Expert Guidance, and Health Articles, accessible via a user-friendly chatbot [5]. This platform will also integrate BMI and Calorie counters, with licensed medical professionals providing consultations and prescriptions as needed.

Furthermore, the application will highlight aspects of Indian culture, promoting home remedies, yoga, and meditation for holistic health benefits.

II. EXISTING SYSTEM

The Healthcare Service Recommendation Framework (HSRF) has become a valuable tool in the healthcare domain, organizing services to match users' medical needs with available providers. Users can search for healthcare providers based on location, specialty, and reputation. HSRF's key advantage is its ability to automatically select appropriate services for individual users, benefiting novices overwhelmed by the multitude of options. [5]

HSRF emphasizes extensibility, allowing seamless registration of new services and recommendation logic. Users who have had positive experiences can register providers within the system, making information about these services available to others. This enhances transparency and fosters trust within the healthcare community. Additionally, users

| ISSN: 2582-7219 | www.ijmrset.com | Impact Factor: 7.521 | Monthly, Peer Reviewed & Referred Journal |



Volume 7, Issue 6, June 2024

| DOI:10.15680/IJMRSET.2024.0706104 |

can rate services, providing valuable feedback that ensures reliable and honest recommendations. For example, ABC Homeopathy allows users to input symptoms and receive tailored remedy suggestions. [5]

In Bangladesh, the current online healthcare system is a web-based application enabling users to store and access medical records. It features registered doctors from affiliated hospitals who offer guidance and prescribe medications. This platform, which also has an Android app, aims to improve patient care across all healthcare aspects but is tailored for specific hospital staff and not for personal use by patients from external locations.[3]

The paper also discusses PHISP, a web-service-based platform offering personalized healthcare services. It supports tasks like health information management, consultation, monitoring, education, and emergencies, including telemedicine and telemonitoring. PHISP provides intelligent services such as customization, recommendation, and evaluation, and it undergoes performance and usability assessments based on user feedback.[6].

User flow

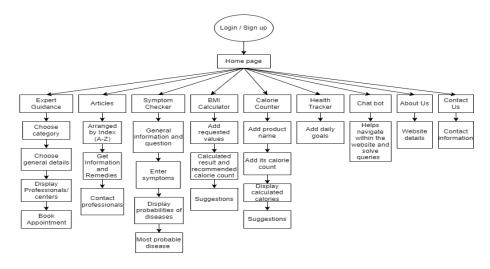


Figure 2.1: User Flow

This platform offers a comprehensive ecosystem for users to achieve their fitness and health goals, integrating expert guidance, education, motivation, and monitoring tools in one convenient location. Key modules include:

- 1. **Expert Guidance:** Connects users with certified professionals, including trainers, nutritionists, and healthcare experts, for personalized advice. Users can choose experts based on location, age, gender, and expertise.
- 2. **Symptom Checker**: Users answer questions about their age, gender, and health condition, then input symptoms to receive possible diagnoses and their probabilities.
- 3. **BMI Calculator**: Computes BMI based on weight and height inputs, providing insights into overall weight status and associated health risks.
- 4. **Calorie Counter**: Tracks daily caloric intake and expenditure, offering nutritional information to help users make informed dietary choices.
- 5. **Health Tracker:** Allows users to monitor and record health metrics and activities, helping them stay on track with their goals.
- 6. Chatbot: Assists users in navigating the website and redirecting them to different sections based on their queries.

| ISSN: 2582-7219 | www.ijmrset.com | Impact Factor: 7.521 | Monthly, Peer Reviewed & Referred Journal



Volume 7, Issue 6, June 2024

| DOI:10.15680/LJMRSET.2024.0706104 |

Admin flow

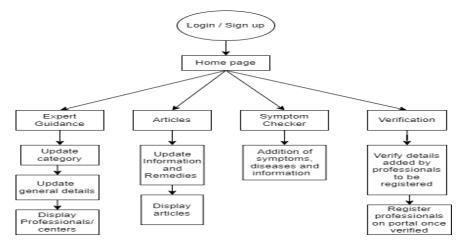


Figure 2.2: Admin Flow

The Admin module is a component of a system that is designed for administrators or superusers. It provides access to tools and functionalities necessary for managing and controlling various aspects of the system. On our website, the admin has almost the same modules; however, the only difference is that they're allowed to make changes on the platform. When a user wants to register on the website as a professional, the admin has to verify the details provided by the user. On successful verification, the admin can register the user as an expert on the platform. Admin can update already existing information and add more articles and data.

III. FEATURE

1. BMI Calculator



Figure 3.1: BMI Calculator

The BMI calculator within the Comprehensive Digital Healthcare Platform helps users understand their Body Mass Index (BMI) by inputting their height and weight. The system uses the formula:

$$BMI = \frac{Weight(kg)}{Height(m)^2}$$

The calculated BMI is categorized into predefined health classifications, and users receive immediate feedback with an explanation of their BMI classification. If classified as "Overweight," users are informed about related health risks and benefits of a healthy weight.

Additionally, the platform includes a Daily Calorie Recommendation Engine, which calculates users' daily calorie needs based on their BMI, age, gender, and activity level using established formulas like the Harris-Benedict or Mifflin-St Jeor Equation. Users receive a recommended daily calorie intake tailored to their goals, such as weight loss or muscle gain.

The BMI calculator and calorie recommendation engine are integrated with a repository of healthcare articles. Based on their BMI and dietary goals, users are presented with relevant articles to support their health objectives. For example, users classified as "Obese" aiming for weight loss will find articles on weight loss strategies, exercise routines, and dietary guidelines.

IJMRSET © 2024

| ISSN: 2582-7219 | www.ijmrset.com | Impact Factor: 7.521 | Monthly, Peer Reviewed & Referred Journal



Volume 7, Issue 6, June 2024

| DOI:10.15680/IJMRSET.2024.0706104 |

2. Calorie Counter

Calorie Counter 🔶 Add Product name	Add calorie count for that product	Display Calculated Calories	Suggestions
------------------------------------	------------------------------------	--------------------------------	-------------

Figure 3.2: Calorie Counter

The Calorie Tracker is a key component of our Comprehensive Digital Healthcare Platform, enabling users to monitor their daily food intake and calorie consumption. Users can input food items and portion sizes through a user-friendly interface, accessing an extensive food database that includes both generic and branded products.

As users log their meals, the system calculates and updates their total daily calorie consumption in real time, helping them stay informed about their dietary habits and progress toward their goals. The platform also offers personalized dietary suggestions based on the user's intake, patterns, and health goals.

Integrated with BMI classification and daily calorie recommendations, the Calorie Tracker provides tailored dietary advice. Additionally, users can access educational resources, including articles, recipes, and tips, to support balanced nutrition and healthy eating habits. This holistic approach ensures a meaningful and effective user experience.

3. Articles

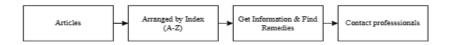


Figure 3.3: Articles

The Healthcare Article Repository is a key feature of the Comprehensive Digital Healthcare Platform, providing extensive information on health-related topics. Articles are categorized into general health, yoga, wellness, diseases, nutrition, mental health, and fitness, allowing users to easily find relevant content.

The Healthcare Article Repository is a key feature of the Comprehensive Digital Healthcare Platform, providing extensive information on health-related topics. Articles are categorized into general health, yoga, wellness, diseases, nutrition, mental health, and fitness, allowing users to easily find relevant content.

The repository includes an alphabetical index for quick retrieval by title, author, or keyword. Users can access articles on specific diseases, wellness practices, and home remedies, offering natural solutions for minor health concerns.

A unique feature is the connection to local healthcare professionals based on article content. For example, if a user reads about a specific disease, they can find contact information for specialists in their area.

This repository, along with the Expert Locator, aims to enhance health literacy, empower users to make informed health decisions, and promote self-efficacy in managing well-being. The categorized articles, alphabetical indexing, home remedies, and expert connections provide a comprehensive approach to digital health education and accessibility.

4. Symptom Checker

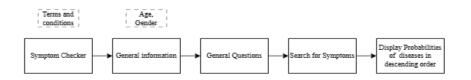


Figure 3.4: Symptom Checker

| ISSN: 2582-7219 | www.ijmrset.com | Impact Factor: 7.521 | Monthly, Peer Reviewed & Referred Journal |



Volume 7, Issue 6, June 2024

| DOI:10.15680/IJMRSET.2024.0706104 |

A symptom checker is a valuable tool on a healthcare website, helping users assess potential health issues. Users input their age and gender, then answer health-related questions to refine potential diagnoses. They then enter specific symptoms, allowing the system to narrow down possible conditions based on symptom combinations and severity.

After submitting symptoms, users receive a list of potential conditions with corresponding probabilities, helping them understand their health status. Selecting a condition provides a link to detailed information from reputable sources, including causes, symptoms, treatment options, and prevention strategies.

This feature not only engages users but also empowers them to make informed health decisions. By offering personalized health insights and access to reliable resources, the symptom checker supports proactive health management and informed decision-making.

5. Expert Guidance

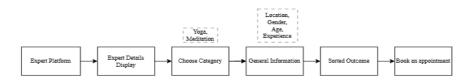


Figure 3.5: Expert Guidance

The Expert Guidance System connects users with specialists in yoga, meditation, and healthcare, empowering informed choices based on location, age, gender, and experience. Users can filter experts to find those best suited to their needs, ensuring personalized support.

Booking an expert is straightforward, allowing users to select convenient dates and times. The system also offers flexible cancellation options to accommodate changing circumstances. Additionally, users can access a wealth of expert-curated articles for immediate guidance on stress management, physical health, and mental well-being.

This holistic solution provides a comprehensive range of experts, customizable filters, seamless booking, informative articles, and appointment flexibility to enhance overall well-being.

6. Health Tracker

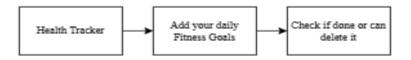


Figure 3.6: Health Tracker

Our health tracker feature empowers users in their fitness journey by allowing them to create and manage daily fitness goals. Users can set targets for steps, workouts, water intake, and dietary plans, tailoring goals to their unique needs. This flexibility ensures alignment with overarching fitness objectives.

The feature enables users to visualize progress by marking tasks as completed, fostering a sense of achievement and reinforcing positive behaviors. Users can also edit or remove goals as needed, ensuring they remain realistic and attainable.

Designed to be user-centric and professional, the health tracker supports individuals committed to maintaining or improving their physical fitness and overall health.

| ISSN: 2582-7219 | www.ijmrset.com | Impact Factor: 7.521 | Monthly, Peer Reviewed & Referred Journal |



Volume 7, Issue 6, June 2024

| DOI:10.15680/IJMRSET.2024.0706104 |

IV. IMPLEMENTATION

1. Symptom Checker

The Symptom Checker module constitutes a pivotal component within the healthcare system, offering a predictive framework for disease assessment based on user-reported symptoms. This section delineates the design, implementation, and functional characteristics of the Symptom Checker, leveraging machine learning methodologies, specifically the decision tree algorithm, to enhance diagnostic capabilities.

1.1 Input and Output

Input: Users interface with the Symptom Checker by submitting symptoms through an intuitive interface. Symptoms are typically selected from a predefined list or entered as free-text, and subsequently processed for analysis.

Output: Post symptom submission, the module employs a trained decision tree model to predict potential diseases. The output comprises a ranked list of likely diseases based on the symptom profile provided by the user.

1.2 Implementation Details

Data Preprocessing: Symptom data undergoes meticulous preprocessing, encompassing data cleaning, encoding, and feature selection to optimise input data for the decision tree classifier [7].

Machine Learning Model: Random forest algorithm is chosen for its effectiveness in handling categorical data and delivering interpretable results [8]. The model is trained using historical datasets that establish associations between symptoms and respective diseases.

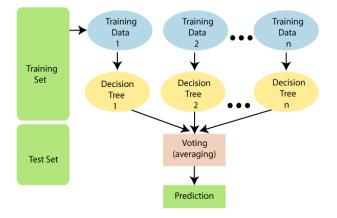


Figure 4.1: Implementation

Integration: Seamless integration of the Symptom Checker module into the broader healthcare system fosters real-time interaction, empowering users with prompt disease prediction capabilities.

1.3 Functionalities and Features

Prediction Accuracy: The module endeavours to achieve superior prediction accuracy by harnessing the decision tree's innate capacity to discern intricate relationships between symptoms and potential diseases.

User Interface: The Symptom Checker's user interface is purposefully designed to ensure user-friendliness, facilitating intuitive symptom input and presenting disease predictions in a comprehensible format.

1.4 Evaluation

The evaluation of the Symptom Checker module's performance relies on a range of comprehensive metrics, including accuracy, precision, recall, and F1-score. To ensure the robustness and generalizability of the predictive model, we employ rigorous cross-validation techniques. [9]

2. Risk Detection Module

The predictive modelling methods used to determine who is at risk of diabetes and heart disease are thoroughly examined in this section. By employing a variety of data sources, including genetic profiles, clinical records, lifestyle factors, and biomarkers, these models determine an individual's likelihood of developing certain disorders with remarkable accuracy. The dataset that was used in this research came from Kaggle.

IJMRSET © 2024

| ISSN: 2582-7219 | www.ijmrset.com | Impact Factor: 7.521 | Monthly, Peer Reviewed & Referred Journal |



Volume 7, Issue 6, June 2024

| DOI:10.15680/IJMRSET.2024.0706104 |

2.1 Heart Disease Detection

To handle classification problems where the objective is to forecast the likelihood that an instance will belong to a specific class or not, supervised machine learning techniques like logistic regression are utilised. Logistic regression is a statistical technique that is used to analyse the relationship between two data elements.

$$prob(Y=1) = \frac{e^z}{1+e^z}$$

2.2 Implementation for heart disease

A Kaggle dataset containing 303 records and 14 attributes was utilized.[11] Thirteen attributes serve as features for predicting heart disease, while one attribute is the output or predicted value indicating heart disease presence. ('num' denotes numeric attributes, and 'nom' denotes nominal attributes).

In the graph below, 0 indicates no heart disease, while 1 through 4 represent varying degrees of heart disease severity, with 4 being the most severe.[10]

Analysing such graphs aids in understanding the prevalence and severity of heart disease within the population studied, facilitating further analysis and predictive modelling.

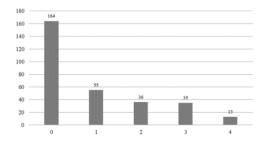


Figure 4.2: The percentage of "num" in the set of data

Given Below are the accuracy and Inaccuracies of different techniques used to find heart diseases.

Technique	Accuracy of Heart Diseases	Inaccuracy of Heart Diseases
Neural Network	84.85%	15.15%
KNN	82.49%	17.51%
Logistic Regression	85.86%	14.14%

Table 4.1: Accuracy and Inaccuracies of different techniques used to find heart diseases

3. Diabetes Prediction

Diabetes prediction utilizes Support Vector Machines (SVM) for classification, employing patient data such as pregnancy, blood pressure, skin thickness, insulin, BMI, diabetes pedigree function, and age as inputs.

The SVM classifier performs classification using an appropriate threshold value after first converting the input vectors into a decision value.[12] The hyperplane is divided (or separated) to display the training data. This can be explained as follows:

Mapping: wt.x+b = 0, Where w is the weight of the vector i.e., perpendicular to the hyperplane.

x is the feature vector of a data point

b is the bias term

Minimise $\frac{1}{2} \|w\|^2$, ensure for all i,

 $yi(wTxi+b) \ge 1$, Where yi is the class label of the data point.

| ISSN: 2582-7219 | www.ijmrset.com | Impact Factor: 7.521 | Monthly, Peer Reviewed & Referred Journal



Volume 7, Issue 6, June 2024

| DOI:10.15680/IJMRSET.2024.0706104 |

The support vectors, or data points that are closest to the hyperplane, are what determine the margin. The margin is maximised in relation to the hyperplane when the support vectors are correctly classified and uniformly spaced.

Tools like NumPy, scikit-learn, and Pandas facilitate data processing and modeling. Results are categorized into "NON-DIABETIC" and "DIABETIC", achieving 77.2% accuracy on test data and 78.3% on training data [12].

4. Chatbot Module

The healthcare chatbot aims to empower users by providing a convenient platform for symptom assessment and personalized health suggestions [13]. Using machine learning and AI, the chatbot delivers accurate information based on user inputs, promoting health literacy and informed decision-making [14].

4.1 Input

Symptom Checker: Users enter symptoms, severity, duration, and associated factors.

Other Health Suggestions: Users ask general health questions or seek advice on topics like nutrition and exercise. They can input lifestyle variables and medical history for personalized recommendations.

4.2 Output

Symptom Checker: Provides information on potential health conditions and may ask clarifying questions. Other Health Suggestions: Offers personalized health advice and guidance on preventive care and healthy habits.

4.3 Implementation

Data Collection: Gather healthcare data from reliable sources such as medical literature and clinical guidelines.

Data Preprocessing: Handle missing values, encode categorical variables, and normalize numerical features.

Training a Decision Tree Model: Use the pre-processed data to train and optimize a decision tree model for accuracy and generalization [15].

5. Evaluation Metrics

When evaluating decision trees, their ability to accurately classify cases and generate interpretable tree structures is essential. Common metrics for assessment include accuracy, precision, recall, and the F1 score.

- Accuracy measures the proportion of correctly classified cases out of all cases.

- Precision assesses the correctness of positive predictions by calculating the ratio of true positive instances to all predicted positive instances.

- Recall evaluates the classifier's ability to identify all relevant instances by determining the percentage of true positive instances among all actual positive instances.

- F1 score combines precision and recall into a single metric, providing a balanced assessment of the classifier's performance.

- Tree Complexity Measures the size and depth of the decision tree structure, aiming to balance model simplicity with predictive accuracy.

6. Diet Recommendation

The K-Nearest Neighbours (KNN) algorithm is used by the diet recommendation system to provide customised meal choices based on each user's dietary requirements and preferences. This section describes the system's architecture, features, and operation with the goal of assisting with meal planning decision-making and encouraging a balanced diet customised to each person's requirements.

The K-Nearest Neighbours (KNN) algorithm in the diet recommendation system finds meals in the dataset that are most comparable to the user's tastes. It compares characteristics such as nutrients and dietary limitations to achieve this.

6.1 Input and output

This system takes in a diverse dataset of meals characterised by attributes such as nutrients, dietary restrictions, and health benefits. Additionally, diseases or conditions, nutrients and types of diet are provided as input through the web application interface. Recommendations, including meal names, nutrient compositions, dietary information, and health benefits are given as output according to user inputs.

6.2 Data Preparation

In the data preparation phase, the dataset is preprocessed by encoding categorical variables into numerical features using one-hot encoding. These features encompass various aspects such as nutrient compositions, dietary restrictions, and health benefits.

| ISSN: 2582-7219 | www.ijmrset.com | Impact Factor: 7.521 | Monthly, Peer Reviewed & Referred Journal



Volume 7, Issue 6, June 2024

| DOI:10.15680/IJMRSET.2024.0706104 |

6.3 Implementation Details

During the training phase, the dataset undergoes preprocessing where categorical variables are encoded, facilitating numerical representation. Subsequently, the KNN model is trained on this preprocessed dataset, enabling it to effectively map meals within the feature space, establishing relationships among them based on their attributes.

6.4 Calculation of distances

For a given user's dietary preferences and requirements represented as a data point x_i , the system computes its distance from all other meals in the training set.

This distance is determined using Euclidean distance, which quantifies the dissimilarity between meals.

Each meal, xi, is mathematically represented as a data point, with xj standing for additional meals in the dataset. A distance metric like Euclidean distance is used to calculate the distance between xi and xj. The values of several characteristics (such as nutrient compositions) for both meals are taken into account in this computation. The equation xi + xj, the Euclidean distance between two data points, is as follows:

$$d(x_{i'}, x_j) = \sqrt{\sum_{p=1}^{n} (x_{i,p} - x_{j,p})^2}$$

Where,

 $d(x_i, x_j)$ is the Euclidean distance between data points x_i and x_j

n is the number of features

 $x_{i,p}$ and $x_{j,p}$ are the values of feature p for data points x_i and x_j respectively.

6.5 Selection of Nearest Neighbors

Using computed distances, our system selects the k nearest neighbours to the user's dietary profile for personalized meal recommendations. User preferences and dietary requirements are translated into a feature vector, representing their needs. Leveraging a trained KNN model, we identify meals from the dataset that best match these specifications. Detailed information including meal names, nutrient compositions, dietary specifics, and health benefits is compiled into a curated list. This list is seamlessly integrated into an intuitive web application interface, enhancing user experience.

Functionalities and Features

This system offers personalised meal suggestions tailored to individual dietary needs and preferences. It utilises features like nutrient compositions and dietary restrictions for accurate meal recommendations. The intuitive web application interface allows users to input preferences and view recommended meals, facilitating informed decision-making in meal planning for a balanced diet.

6.6 Evaluation

The performance evaluation of the Symptom Checker module utilizes a variety of metrics such as accuracy, precision, recall, and F1 score. To enhance the robustness and generalizability of the predictive model, rigorous cross-validation techniques are applied.

V. CONCLUSION AND FUTURE SCOPE

1. Conclusion

The creation, operation, and deployment of the Comprehensive Digital Healthcare Platform—a revolutionary digital system meant to provide people with easily available, customised, and knowledgeable healthcare resources—have all been covered in this paper.

By offering categorised healthcare articles, alphabetical indexing, home remedies, and expert locator features, it facilitates users' journeys to acquire health literacy, make informed decisions, and adopt healthier lifestyles. Features such as the BMI calculator, daily calorie recommendations, diet recommendations and symptom-based healthcare professional suggestions empower users to take control of their health.

The platform tailors content and guidance to each user's unique needs, goals, and preferences, fostering a sense of ownership over one's well-being. It integrates AI-driven symptom assessment, machine learning for recommendations, and telehealth capabilities to bring healthcare closer to users, even in remote or underserved areas.

| ISSN: 2582-7219 | www.ijmrset.com | Impact Factor: 7.521 | Monthly, Peer Reviewed & Referred Journal |



Volume 7, Issue 6, June 2024

| DOI:10.15680/IJMRSET.2024.0706104 |

2. Future Scope

The Comprehensive Digital Healthcare Platform is a significant step towards improving health-related information and promoting health literacy. Future developments include enhancing symptom analysis and integrating telehealth and remote monitoring capabilities.

Blockchain technology could enhance data security and privacy, while personalised health plans considering genetic makeup, lifestyle, and preferences could be offered. The platform could also expand its reach to a global audience while respecting cultural sensitivities and healthcare disparities

Collaborations with research institutions and healthcare providers could enable the platform to contribute to medical research and clinical trials. Ethical considerations, informed consent, and responsible AI use will be crucial as digital healthcare platforms integrate into healthcare ecosystems.

REFERENCES

[1] J. H. Han and J. Y. Lee, "Digital Healthcare Industry and Technology Trends," 2021 IEEE International Conference on Big Data and Smart Computing (BigComp), Jeju Island, Korea (South), 2021, pp. 375-377, doi: 10.1109/BigComp51126.2021.00083.

[2] S. Pullteap and K. Kheovichai, "Feasibility Analysis of Investment Cost for Medical Equipment Business via Ecommerce System," 2019 7th International Electrical Engineering Congress (iEECON), Hua Hin, Thailand, 2019, pp. 1-4, doi: 10.1109/iEECON45304.2019.8938970.

[3] F. Anjum, A. S. M. Shoaib, A. I. Hossain, and M. M. Khan, "Online health care," 2018 IEEE 8th Annual Computing and Communication Workshop and Conference (CCWC), Las Vegas, NV, USA, 2018, pp. 580-583, doi: 10.1109/CCWC.2018.8301617.

[4] S. Gaikwad, "Study on Artificial Intelligence in Healthcare," 2021 7th International Conference on Advanced Computing and Communication Systems (ICACCS), Coimbatore, India, 2021, pp. 1165-1169, doi: 10.1109/ICACCS51430.2021.9441741.

[5] Choon-oh Lee, Minkyu Lee, Dongsoo Han, Suntae Jung and Jaegeol Cho, "A framework for personalized Healthcare Service Recommendation," HealthCom 2008 - 10th International Conference on e-health Networking, Applications and Services, Singapore, 2008, pp. 90-95, doi: 10.1109/HEALTH.2008.4600117.

[6] P. Wang, Z. Ding, C. Jiang and M. Zhou, "Design and Implementation of a Web-Service-Based Public-Oriented Personalized Health Care Platform," in IEEE Transactions on Systems, Man, and Cybernetics: Systems, vol. 43, no. 4, pp. 941-957, July 2013, doi: 10.1109/TSMCA.2012.2210412.

[7] Pedregosa, F., et al. (2011). Scikit-learn: Machine Learning in Python. Journal of Machine Learning Research, 12, 2825-2830.

[8]A. T. Nguyen, H. Zhang, and L. S. Davis, "Random Forest for Disease Prediction: A Study on Symptom-Disease Associations," in IEEE Journal of Biomedical and Health Informatics, vol. 22, no. 3, pp. 789-797, May 2018.

[9] Kavakiotis, I., et al. (2017). Machine Learning and Data Mining Methods in Diabetes Research. Computational and Structural Biotechnology Journal, 15, 104-116.

[10] R., Shijitha & M, Kavya & C, PrathanyaSree & M, Deepasindhu & B, Nowshika. (2023). Heart Disease Prediction Using Logistic Regression. 11. 573-579.

[11] Napa, Komal Kumar & Sindhu, G.Sarika & Prashanthi, D.Krishna & Sulthana, A.Shaeen. (2020). Analysis and Prediction of Cardio Vascular Disease using Machine Learning Classifiers. 15-21. 10.1109/ICACCS48705.2020.9074183.

[12] N.Srividhya, K.Divya, N. Sanjana, K. Krishna Kumari, M. Rambhupal. (2023). DIABETES PREDICTION USING SUPPORT VECTOR MACHINES. EPRA International Journal of Multidisciplinary Research (IJMR), 9(10), 421–426.

[13] L. Athota, V. K. Shukla, N. Pandey and A. Rana, "Chatbot for Healthcare System Using Artificial Intelligence," 2020 8th International Conference on Reliability, Infocom Technologies and Optimization (Trends and Future Directions) (ICRITO), Noida, India, 2020.

[14] R. Goel, R. P. Goswami, S. Totlani, P. Arora, R. Bansal and D. Vij, "Machine Learning Based Healthcare Chatbot," 2022 2nd International Conference on Advance Computing and Innovative Technologies in Engineering (ICACITE), Greater Noida, India, 2022.

[15] S. Chakraborty et al., "An AI-Based Medical Chatbot Model for Infectious Disease Prediction," in IEEE Access, vol. 10, pp. 128469-128483, 2022, doi: 10.1109/ACCESS.2022.3227208.

| ISSN: 2582-7219 | www.ijmrset.com | Impact Factor: 7.521 | Monthly, Peer Reviewed & Referred Journal |



Volume 7, Issue 6, June 2024

| DOI:10.15680/IJMRSET.2024.0706104 |

[16] M. Shah, S. Degadwala and D. Vyas, "Diet Recommendation System based on Different Machine Learners: A Review," 2022 Second International Conference on Artificial Intelligence and Smart Energy (ICAIS), Coimbatore, India, 2022, pp. 290-295, doi: 10.1109/ICAIS53314.2022.9742919.

[17] A. Jain and A. Singhal, "Diet Recommendation using Predictive Learning Approaches," 2022 3rd International Conference on Issues and Challenges in Intelligent Computing Techniques (ICICT), Ghaziabad, India, 2022, pp. 1-5, doi: 10.1109/ICICT55121.2022.10064538.

[18] J. -H. Kim, J. -H. Lee, J. -S. Park, Y. -H. Lee and K. -W. Rim, "Design of Diet Recommendation System for Healthcare Service Based on User Information," 2009 Fourth International Conference on Computer Sciences and Convergence Information Technology, Seoul, Korea (South), 2009, pp. 516-518, doi: 10.1109/ICCIT.2009.293.





INTERNATIONAL JOURNAL OF MULTIDISCIPLINARY RESEARCH IN SCIENCE, ENGINEERING AND TECHNOLOGY

| Mobile No: +91-6381907438 | Whatsapp: +91-6381907438 | ijmrset@gmail.com |

www.ijmrset.com